

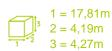
J2750-M








2,2m

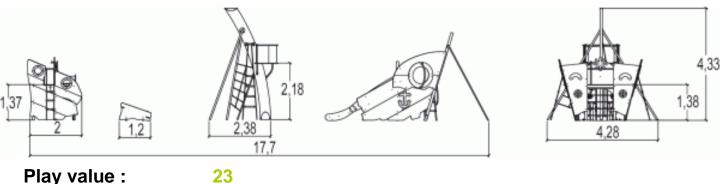


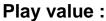


Physical inclusion Sensory inclusion Cognitive inclusion









role play sliding





x1



x1

visual



x2

resting



handling





balancing



x1 sound stimulation

x1

tactile stimulation



x1

x1

climbing **x6**

x4





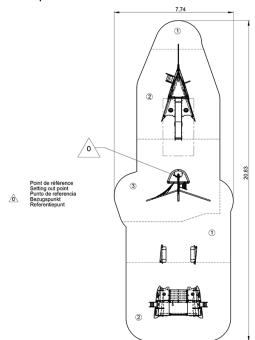


Installation of equipment

IMPORTANT: It is essential to refer to the installation instructions for information on the size of the safety areas.

Impact area (minimum normative surface)

Free space



	ů T	
1	0,6m	25,5m²
2	1,37m	63m²
3	2,2m	32m²











