







19





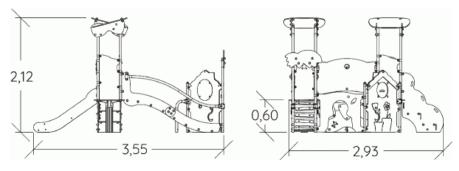




Physical inclusion Sensory inclusion Cognitive inclusion







Play value:

27

role play







handling



x3

crawling



hiding

taking shelter



x2

x2

climbing

x4



x1

x4







getting across

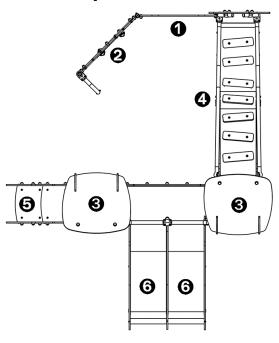
x3







Components



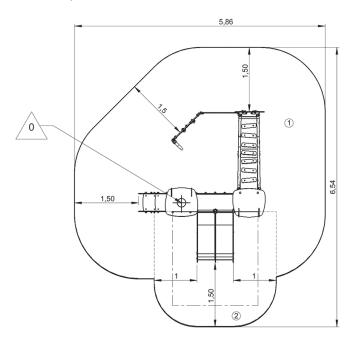
- 1 Panneau Silhouette
- 2 Panneau Haut Maisonnette
- 3 Platform HT: 0.6m
- 4 Baby Access Ramp
- Baby access steps
- 6 Double slide

Installation of equipment

IMPORTANT: It is essential to refer to the installation instructions for information on the size of the safety areas.

Impact area (minimum normative surface)

Free space



	<u>ă</u> 1	
1	0,6m	23,5m²
2	1m	7,5m²











