



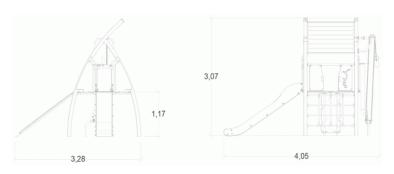




Physical inclusion Sensory inclusion Cognitive inclusion







## Play value:

19

role play

**x1** 

sliding

meeting **x2** 

**x4** 

handling

**x1** 

balancing

taking shelter

tactile stimulation thinking

**x**4

**x1** climbing

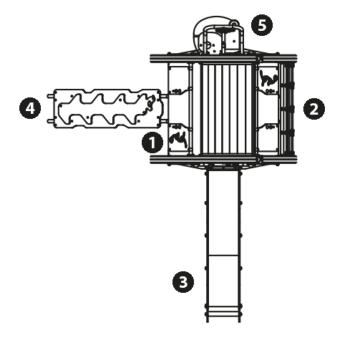


**x2** 





## **Components**



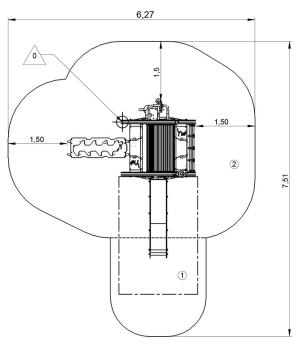
- 1 Play panel
- 2 Filet Ht: 1,17 m
- **3** Slide Ht : 1.17m
- 4 Slope Ht: 1.17m
- **5** Jeu de sable

## Installation of equipment

IMPORTANT: It is essential to refer to the installation instructions for information on the size of the safety areas.

Impact area (minimum normative surface)

Free space



	Ä Ti	
1	1m	6m²
2	1,17m	26m²



2









