


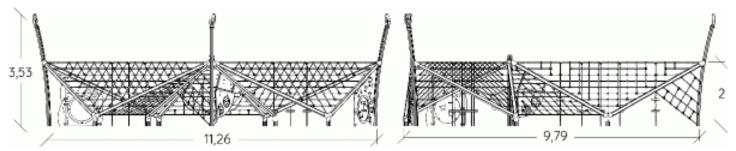


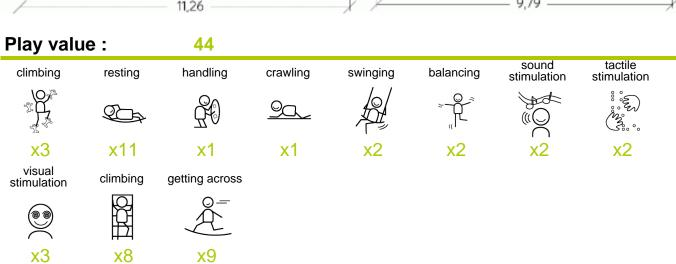


Physical inclusion Sensory inclusion Cognitive inclusion





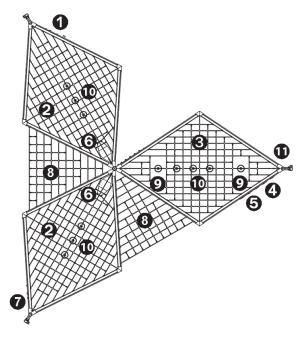








Components

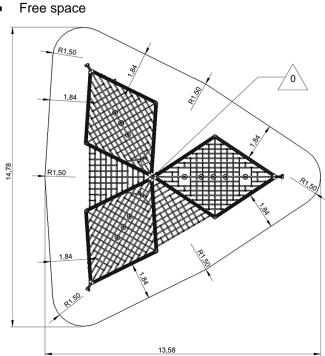


- Butterfly play panel
- 2 Net
- Open Net
- Climbing wall
- **6** Tunnel panel
- 6 Hammock
- 0 Small net
- 8 Multiplay Unit wire
- 9 Climbing rope
- 1 Suspended seat
- Acoustic play pannel

Installation of equipment

IMPORTANT: It is essential to refer to the installation instructions for information on the size of the safety areas.

Impact area (minimum normative surface)



| | ů Ti | |
|---|---------|-------|
| 1 | 2m | 128m² |











